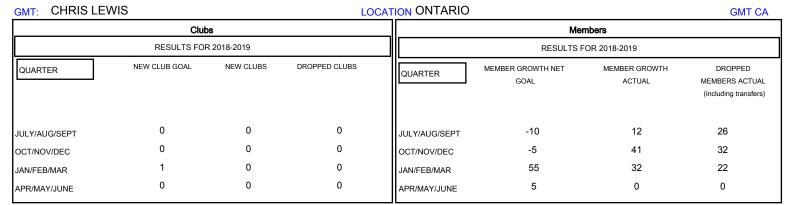
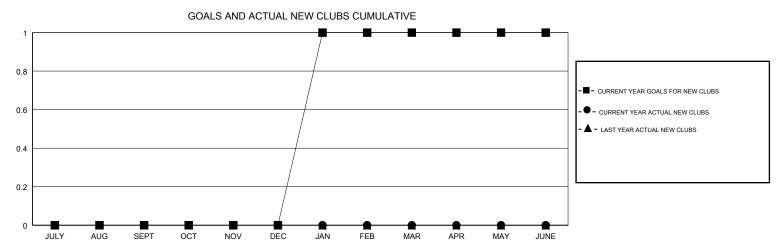


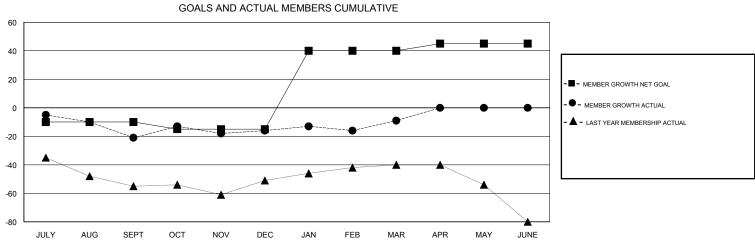
## MONTHLY MEMBERSHIP PROGRESS REPORT

## District A 4

Results as of: 03/31/2019







DROPPED CLUBS: 0  DROPPED MEMBERS		33 CLUBS OF 63 ADDED 1 OR MORE NEW MEMBERS	GENDER DISTRIBUTION  MALE 1,082 (75.03%)  FEMALE 360 (24.97%)  Women Percentage Fiscal Year Goal: 25%	
DECEASED	22	CLICK HERE FOR CUMULATIVE  MEMBERSHIP DATA	TOTAL FAMILY UNIT MEMBERS	225
CLUB CANCELLED OTHER	0 58		FAMILY MEMBERS PAYING HALF 17	114
TOTAL	80		- 5525	